

Heavy Duty Industrial DIESEL GENERATOR









350kW/60Hz//1800RPM

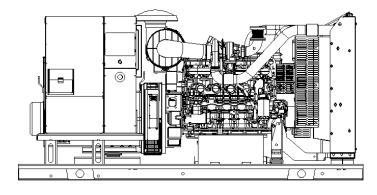
350

350



60Hz STANDBY POWER RATINGS





VOLTAGE VAC	120/240V	120/208V	139/240V	277/480V	347/600V
RATING	Standby	Standby	Standby	Standby	Standby
PHASE	N/A	3	3	3	3
PF	N/A	0.8	0.8	0.8	0.8
HZ	N/A	60	60	60	60

350

KVA N/A 437.5 437.5 437.5 AMPS N/A 1214 1052 526 421

350

ΚW

N/A

Description

HIPOWER Heavy Duty Industrial generators are an efficient, reliable and versatile source of back-up electrical power that have been designed to operate in the most extreme working conditions. All HIPOWER Heavy Duty Industrial generators combine an innovative design and the use of high quality materials that provide the user with the most dependable power that can be relied on for non-stop power with easy to operate controls.

Powered by a radiator-cooled, industrial FPT Diesel engine that meets current Environmental Protection Agency (EPA) TIER 3 exhaust emission regulations, driving a single bearing, four-pole, three-phase alternator, with IP23 protection. The Emergency Power kVA rating is given with a 125 degree °C alternator winding temperature rise.

HIPOWER® Features and Benefits

FTP Diesel Engine: Long-life, heavy-duty, 4-cycle, direct injection engine for economy of operation and maximum reliability and durability.

Cooling: Radiator with belt driven pusher fan.

HIMOINSA POWER SYSTEMS, INC.

Air Filter: Heavy-duty replaceable element air-cleaner.

Alternator: Single bearing, rotating field, self-excited, self-ventilated, 12-wire reconnectable, 60Hz brushless alternator and Class H insulation. Automatic voltage regulator (AVR) providing close voltage regulation and skVA starting capability for electric motor loads.

Enclosure: Fully sound attenuated enclosure, manufactured using 7-gauge steel and thicker for the base; 12-gauge and 14-gauge for the enclosure, Interpon

A4700 primer, in combination with Interpon 600 series coatings, are designed for exterior exposure and offers excellent light and weather resistance exceeding 1400-hr salt spray test. A 1" thick layer of durable sound insulating, oil and fire resistant foam material is installed all around the inside of the enclosure to allow high-pressure water cleaning. Vertical air discharge for quiet operation. Wide steel lockable access doors with rubber seals, easy access for maintenance and service activities, lift off Die Cast Zinc hinges textured black powder coat and corrosion resistant hardware and fasteners.

Exhaust: Low noise, steel residential-type exhaust silencer with rain cap.

Fuel Filtration: Standard and secondary water separator with visible level on fuel filters

Controls: Digital control panel with manual and automatic start and stop features. Many programmable automatic functions for local and remote controls with LED lights and tamper proof engine hour recorder.

Certification: Generator set is UL 2200 Listed and CSA certified and meets ISO 8528-5. IBC seismic certified to the maximum force level requirements according to ICC-ES AC-156.

Codes and Standards Compliances used where applicable











Heavy Duty Industrial



APPLICATION DATA

ENGINE SPECIFICATION		LUBRICATION SYSTEM	
Manufacturer	FPT - Iveco	Oil pan capacity - gal (L)	8.45 (32.0)
Model	C13TE3X	Oil pan capacity with filter - gal (L)	9.24 (35.0)
EPA certified	Tier 3	Oil cooler	Liquid
Crankshaft speed	1,800 rpm	Recommended lubricating oil grade	SAE 10W-30 / ACEA E3/E5 (refer to owners manual)
Туре	Diesel, 4-stroke	Oil consumption at full load	< 0.1% of fuel consumption
Injection	Direct	Oil pressure – psi (kPA)	46 (320)
Aspiration	Turbocharged aftercooled air/air	ENGINE ELECTRICAL SYSTEM	
Number of Cylinders	6	Starting motor voltage	24 volt
Cylinder arrangement	In-line	Cold Cranking Amps - minimum	650 Amp
Displacement CID (liters)	786.0 (12.88)	Battery charging Alternator	90 Amp
Bore and Stroke ins (mm)	5.33 x 5.91 (135 x 150)	Battery capacity	650CCA 850CA 115RC GROUP SIZE 24F
Nominal power	497hp		
Cooling	Liquid		
Governor	Electronic		
Governor Regulation Class	ISO 8528 Part 1 Class G3		
Frequency Regulation	Isochronous		
Starting motor & alternator	24 Volt		
Compression ratio	16.5:1		
Air cleaner type	Heavy duty - single cartridge		
ALTERNATOR SPECIFICATION			
Manufacturer	STAMFORD		
Model 120/240V Single phase	N/A		
Model 120/208V Three phase	S4L1D-F4		
Model 277/480V Three phase	S4L1D-F4		
Model 347/600V Three phase	S4L1S-F4		
Alternator Type	Four pole, rotating field		
Excitation System	Brushless		
Power factor	0.8		
Number of leads	12 leads, reconnectable		
Stator Pitch	2/3		
Insulation	Class H		
Windings – Temperature Rise	Class H (125/40° C)		
Enclosure (IEC-34-S)	IP23		
Bearing	Single, sealed		
Coupling	Flexible disc		
Amortisseur windings	Full		
Voltage regulation – no load to full load with MX341 AVR	± 1%		
Voltage regulation – no load to full load with	± 1%		
Voltage regulation – no load to full load with MX341 AVR	<50	ustrial and commercial applications	





Heavy Duty Industrial



STANDARD FEATURES

Enclosure (If selected)	Engine System	Fuel System
Rust-Proof Fastener with Nylon Washers Protect Finish	Oil Drain Extension	Primary Fuel Filter
High Performance Sound-Absorbing Material (L1)	Air Cleaner	Flexible fuel lines
Gasketed Doors	Fan Guard	Generator set
Air Discharge Hoods for Radiators- Upwards Pointing	Factory Filled Oil	2 Year/2000 hours Limited Warranty
Lift Off Door Hinges	Battery Charging Alternator	Separation of Circuits – Multiple Breakers (load center)
Stainless Steel Lockable Handles	Alternator Systems	Separation of Circuits – High / Low Voltage
Textured Polyester Powder Coat	12 Leads (3-Phase, Non 600V)	Internal Genset Vibration Isolation
Cooling System	Class H Insulation Material	Wrapped Exhaust Piping
Factory-Installed Radiator	Vented Rotor	Standard Factory Testing
Radiator Drain Extension	2/3 Pitch	Emergency Stop
50/50 Ethylene Glycol Antifreeze	Full Load Capacity Alternator	Silencer Mounted in the Discharged Hood (Enclosed Only)
Electrical Systems	Protective Thermal Switch	
Battery Cables and Battery Tray	Permanent Magnet Excitation	
Batteries	Skewed Stator	

CONTROL SYSTEM



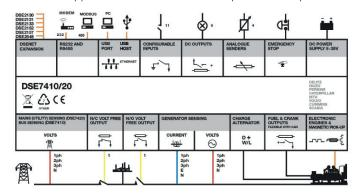
- Charge alternator failure alarm
- 4-Line back-lit LCD text display
- Front panel editing with PIN protection
- Customizable status screens
- Power save mode
- 11 configurable inputs
- 8 configurable outputs
- Flexible sensor inputs
- Configurable timers and alarms
- 3 configurable maintenance alarms
- Multiple date and time scheduler
- Configurable event log (250)

- "Protections disabled" feature
- kW protection
- Reverse power (kW) protection
- LED and LCD alarm indication
- Power monitoring (kWh, kVAr, kVAh, kVArh)
- Load switching (load shedding and dummy load outputs)
- Independent Earth Fault trip
- Fuel usage monitor and low fuel alarms
- Configurable display languages
- User selectable simultaneous RS232, RS485 & Ethernet communications
- MODBUS RTU &TCP support

- Configurable MODBUS pages
- Fully configurable via DSE
 Configuration Suite PC software
- Data logging to assist with fault
- finding
- PLC editor allows user configurable functions to meet specific application

requirements

- License-free PC software
- Multiple date and time scheduler
- DSENet® expansion compatible





CONFIGURABLE OPTIONS

ENCLOSURE	ENGINE SYSTEM	ELECTRICAL SYSTEM			
Open Skid	Oil heater	Battery Warmer			
Weather Enclosure	120V-1ph Water Jacket Heater (with Isolation Valves)	10A Battery Charger			
evel 1 Sound attenuated 208V-3ph Water Jacket Heater (with Isolation Valves)		6A Battery Charger			
Level 2 Sound attenuated	CIRCUIT BREAKER OPTIONS	10 Positions Load Center (100Amps)			
ALTERNATOR SYSTEM	Thermal-Magnetic trip 80% and 100% rated	Remote ESTOP with N3R break glass			
Anti-condensation heater	LS/I Electronic trip 80% and 100% rated	120V GFCI receptacle			
Alternator upsizing	LSI Electronic trip 80% and 100% rated	10A Relay common alarm			
Rheostat	LSIG Electronic trip 80% and 100% rated	10A Run Relay			
MX321 AVR	Shunt trip	8 Led Remote Annunciator on Surface mounted Box			
	Auxiliary Contacts for Main and Secondary Breaker	16 Led Remote Annunciator on Surface mounted Box			
	Second Main Line Circuit Breaker Mechanical Lugs	24 Led Remote Annunciator on Surface mounted Box			
		GENERATOR SET			
		Extended Factory Load Testing			
		Extended Warranty			
		Seismic Mounts			

ENGINEERED OPTIONS

CONTROL SYSTEM Spare inputs (x4) / output (x4) DSE8610 - Parallel controller with motorized CB	AC/DC Enclosure Lighting Kit with Time Enclosure Heater 240V Twist lock receptacle GENERATOR SET Special Testing ALTERNATOR SYSTEM
Spare inputs (x4) / output (x4)	240V Twist lock receptacle GENERATOR SET Special Testing
Spare inputs (x4) / output (x4)	GENERATOR SET Special Testing
Spare inputs (x4) / output (x4)	Special Testing
· · · · · · · · · · · · · · · · · · ·	1 3
OSE8610 - Parallel controller with motorized CB	ALTERNATOR SYSTEM
OSE2130 - DSENet Input Expansion Module	Tropical coating
DSE2157 - DSENet Output Expansion Module	
DSE855 - DSENet USB to Ethernet ModBus TCP/P Communication Module	_
DSE892 - DSENet USB to Ethernet ModBusTCP/ P - SNMP Comm. Module	_
OSE2520 - Remote Display Module	
P	SE855 - DSENet USB to Ethernet ModBus TCP/ Communication Module SE892 - DSENet USB to Ethernet ModBus TCP/ - SNMP Comm. Module









Heavy Duty Industrial



OPERATING DATA

FUEL SYSTEM	
Recommended fuel	# 2 - ULSD - EN590
Fuel supply line, min. ID mm (in.)	9.5 - (3/8")
Fuel return line, min. ID, mm (in.)	9.5 - (3/8")
Max. lift, fuel pump, type, m (ft)	1 (3)
Fuel filter	Secondary 5 Microns @ 98% Efficiency

FUEL CONSUMPTION		(Standby Power Rating)
100% load	US Gal/hr (L/hr)	25.7 (97.2)
75% load	US Gal/hr (L/hr)	19.2 (72.6)
50% load	US Gal/hr (L/hr)	12.8 (48.4)
25% load	US Gal/hr (L/hr)	6.4 (24.2)

COOLING SYSTEM		
Engine cooling air flow	cfm (m³/min)	16,315 (462)
Alternator cooling flow	cfm (m³/min)	2,034 (57.6)
Combustion air flow	cfm (m³/min)	907 (25.7)
Total cooling air flow (engine+alternator+combustion)	cfm (m³/min)	19,256 (545.3)
Total cooling capacity	US gal (liters)	12.6 (48)
Max. Operating Temperature	°F (°C)	122 (50)

EXHAUST		
Exhaust gas flow	cfm (m³/min)	2240 (63.4)
Max. Exhaust temp at full load degrees	°F (°C)	1020 (549)
Max. permissible back pressure	in H2O (kPA)	20.5 (5.1)

Starting Capabilities (sKVA)

	120/240V (1PH)				277/480V			208/240V				347/600V								
	10%	15%	20%	25%	30%	10%	15%	20%	25%	30%	10%	15%	20%	25%	30%	10%	15%	20%	25%	30%
Standard	n/a	n/a	n/a	n/a	n/a	350	550	780	1050	1350	250	400	600	800	1000	320	520	750	1000	1270
Upsized	n/a	n/a	n/a	n/a	n/a	350	550	790	1050	1350	240	360	520	690	920	n/a	n/a	n/a	n/a	n/a

Circuit Breaker

	120/240V (1PH)	277/480V	120/208V	120/240V	347/600V
Make and model	n/a	ABB T6N600TW	ABB T7SB2EB000000XX	ABB T7SB2EB000000XX	ABB T6N600TW
Amps	n/a	600 A	1200 A	1200 A	600 A






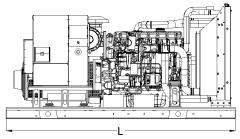





DIMENSIONS, WEIGHTS & SOUND LEVELS




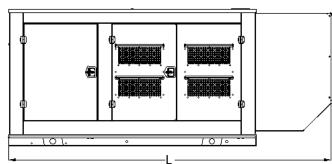


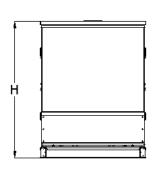





CONFIGURATION	RUNTIME (HOURS)	USABLE CAPACITY (Gal.)	L = Length	W = Width	H = Height	Weight lbs	dBA
	No Tank	-	133"	55"	68.5"	5,915	
OPEN SET	28	619	199"	55"	21"	2,233	N/A
	57	1238	199"	55"	39"	3,183	

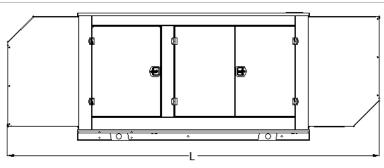






	**		_					
	CONFIGURATION	RUNTIME (HOURS)	USABLE CAPACITY (Gal.)	L = Length	W = Width	H = Height	Weight lbs	dBA
	WEATHER ENCLOSURE / LEVEL 1 ENCLOSURE	No Tank	-	173"	55"	70.1"	7,800	78
		28	619	199"	55"	21"	2,233	
		57	1238	199"	55"	39"	3,183	
LEVEL 1 ENCLOSURI		No Tank	-	173"	55"	70.1"	7,830	76
	LEVEL 1 ENCLOSURE	28	619	199"	55"	21"	2,233	
		57	1238	199"	55"	39"	3,183	





ļ Ḥ	
Ļ	

CONFIGURATION	RUNTIME (HOURS)	USABLE CAPACITY (Gal.)	L = Length	W = Width	H = Height	Weight lbs	dBA
	No Tank	-	212"	55"	70.1"	7,930	73
LEVEL 2 ENCLOSURE	28	619	251"	55"	21"	2,233	
	57	1238	251"	55"	39"	3,183	

* All measurements are approximate and for estimation purposes only. Weights are without fuel tank. Sound levels measured at 23ft (7m) and does not account for ambient site conditions.



Conforms to UL STD 2200 Certified to CSA STD C22.2#100 Certified to CSA STD C22.2#14

REV-04



HIMOINSA POWER SYSTEMS, INC.

16600 South Theden Street, Olathe, KS 66062 Tel: 913 495 5557 | Fax: 913 495 5575 | **www. hipowersystems.com**











Codes and Standards Compliances used where applicable