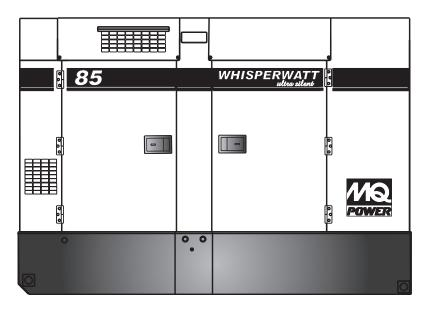


Prime Rating — 68 kW (85 kVA) Standby Rating — 75 kW (94 kVA) Three-Phase, 60 Hertz, 0.8 PF



STANDARD FEATURES

- Heavy duty, 4-cycle, direct injection, turbocharged diesel engine provides maximum reliability.
- Brushless alternator reduces service and maintenance requirements and meets temperature rise standards for Class F insulation systems.
- Open delta excitation design provides virtually unlimited excitation for maximum motor starting capability.
- Automatic voltage regulator (AVR) provides precise regulation.
- Electronic Governor Control (Crystal Sync) maintains frequency to within ±0.25% from no load to full load.
- Full load acceptance of standby nameplate rating in one step (NFPA 110, para 5-13.2.6).
- Sound attenuated, weather resistant, steel housing provides operation at 63 dB(A) at 23 feet. Fully lockable enclosure allows safe unattended operation.
- Internal fuel tank with direct reading of fuel gauge.
- Seven stage powder coat paint system provides durability and weather protection.
- Fuel/water separator removes condensation from fuel for extended engine life. Panel mounted alarm light included.
- Complete engine analog instrumentation includes DC ammeter, oil pressure gauge, water temp. gauge, fuel level gauge, tachometer/hour meter, preheat indicator, and emergency shutdown monitors.

- Complete generator analog instrumentation includes voltage regulator control, ammeter phase selector switch, voltmeter phase selector switch, AC voltmeter, AC ammeter, frequency meter, panel light, and circuit breaker.
- Automatic safety shutdown system monitors the engine oil pressure and coolant temperature. Warning lights indicate abnormal conditions.
- Automatic start/stop control automatically starts the generator set during a commercial power failure when used in conjunction with a transfer switch.
- Complete power panel. Fully covered; three-phase terminals and single phase receptacles allow fast and convenient hookup for most applications including temporary power boxes, tools and lighting equipment. The GFCI receptacles are NEMA 5-20, and the auxililary outputs use CS6369 twistlock receptacles.
- Simultaneous single and three phase power.
- Voltage selector switch offers the operator a wide range of voltages that are manually selectable. Fine tuning of the output voltage can be accomplished by adjusting the voltage regulator control knob to obtain the desired voltage.
- EPA emissions certified Tier 3 emissions compliant.



DCA85USJ2

MQ POWER WhisperWatt™ Series Generator

SPECIFICATIONS

Generator Specifications		
Design	Revolving field, self-ventilated Drip-proof, single bearing	
Armature Connection	Star with Neutral Zig Zag	
Phase	3	Single
Standby Output	75 KW (94 KVA)	66 KW
Prime Output	68 KW (85 KVA)	60 KW
3Ø Voltage (L-L/L-N) Voltage Selector Switch at 3Ø 240/139	208Y/120, 220Y/127, 240Y/139	N/A
3Ø Voltage (L-L/L-N) Voltage Selector Switch at 3Ø 480/277	416Y/240, 440Y/254, 480Y/277	N/A
1Ø Voltage (L-L/L-N) (Voltage Selector Switch at 1Ø 240/120)	N/A	240/120
Power Factor	0.8	1.0
Voltage Regulation (No load to full load)	±0.5%	
Generator RPM	1800	
Frequency	60 Hz	
No. of Poles	4	
Excitation	Brushless with AVR	
Frequency	60 Hz	
Frequency Regulation: No Load to Full Load	3~5% under varying loads from no load to 100% rated load	
Frequency Regulation: Steady State	±0.5% of mean value for constant loads from no load to full load.	
Insulation	Class F	
Sound Level dB(A) Full load at 23 feet	63	
Engine Specifications		
Make / Model	John Deere / 4045HF285	
Emissions	EPA Tier 3 Certified	
Starting System	Electric	
Design	4-cycle, water cooled, direct injection turbocharged	
Displacement	274.6 in ³ (4500 cc)	
No. cylinders	4	
Boro v Stroko (mm)	106 x 127	

No. cylinders	4	
Bore x Stroke (mm)	106 x 127	
Gross Engine Power Output	113.0 bhp (84.3 kWm)	
BMEP	162 psi (1119 kPa)	
Piston Speed	1500 ft./min. (7.62 m/s)	
Compression Ratio	17:1	
Engine Speed	1800 rpm	
Overspeed Limit	2100 rpm	
Oil Capacity	3.49 gallons (13.2 liters)	
Battery	12V 72Ah x 1	

Fuel System				
Recommended Fuel	ASTM-D975-No.1 & No.2-D			
Maximum Fuel Flow (per hour)	15.9 gallons (60 liters)			
Maximum Inlet Restriction (Hg)	5.9 in. (150 mm)			
Fuel Tank Capacity	126 gallons (150 liters)			
Fuel Consumption	gph	lph		
At full load	5.3	20.1		
At 3/4 load	4.3	16.2		
At 1/2 load	3.1	11.9		
At 1/4 load	2.0	7.6		

1.6 hp (1.2 kW)	
) 3.70 gallons (14.0 liters)	
) 38 gallons (144 liters)	
ute) 3300 Btu (3.5 MJ)	
ute) 582 Btu (0.614 MJ)	
d 4.0 psi (27.6 kPa)	
32 feet (9.8 meters)	
104°F (40°C)	
226 cfm (6.4 m ³ /min)	
n 25 in. H ₂ O (6.25 kPa)	
911 cfm (45 m ³ /min)	
1589 cfm (30 m ³ /min)	
7.85 sq. ft. (0.73 sq. m)	
3.87 sq. ft. (0.36 sq. m)	
674 cfm (19.1 m ³ /min)	
1094°F (590°C)	
30.0 in. H ₂ O (7.5 kPa)	
Maximum Amps	
188.9Amps (4 wire) 250A x 2 (Zigzag)	
94.4Amps (4 wire) 250A (Zigzag)	
204 Amps	
102 Amps	
250 Amps	
102 Amps	

WARRANTY*

John Deere

12 months from date of purchase with unlimited hours or 24 months from date of purchase with 2000 hours (whichever comes first).

Generator

24 months from date of purchase or 2000 hours (whichever occurs first). **Trailer**

12 months excluding normal wear items.

*Refer to the express written, one-year limited warranty sheet for additional information

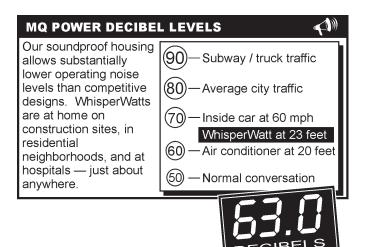
NOTICE

Generator is not intended for use in enclosed areas or where free flow of air is restricted.

Backfeed to a utility system can cause electrocution, shock and/ or property damage. **DO NOT** connect to any building's electrical system except through an approved device.

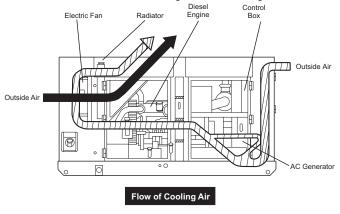
Specifications are subject to change without notice.



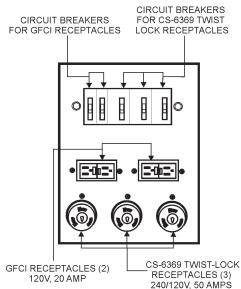


ULTRA-SILENT FEATURES

- Low Noise Muffler Large capacity low noise muffler minimizes exhaust sound.
- Soundproof Casing The new design divides the cabinet into three sections, separating the engine, muffler and radiator for more efficient cooling and reduces noise from the engine and fans.
- New Cooling System An advanced design uses two separate air intake systems to cool the generator. The engine fan draws air in to cool the engine and generator housing while a second electric fan directly cools the radiator. With less air being drawn into the generator through each fan, considerably less noise is produced through the top of the generator.
- Environmental Design Constructed using an integrated environmental skid and fuel tank. This design fully contains fuel leakage and any liquid that might leak from the engine such as lube oil or radiator coolant. All potentially hazardous liquids are contained without contaminating the surrounding area.



GENERATOR OUTPUT PANEL



OPTIONAL CONTROL FEATURES

- Emergency Stop Switch when manually activated shuts down generator in the event of an emergency.
- Audible alarm alerts operator of abnormal conditions.

OPTIONAL GENERATOR FEATURES

- Electronic Governor Control (Crystal Sync) maintains frequency to within ±0.25% from no load to full load.
- Battery Charger provides fully automatic and selfadjusting charging to the generator's battery system.
- Jacket Water Heater for easy starting in cold weather climates.
- Special Batteries long life batteries provide extra engine cranking power.
- Spring Isolators provides extra vibration protection for standby applications.
- Low Coolant Level Shutdown provides protection from critically low coolant levels. Includes control panel warning light.
- Trailer Mounted Package meets National Highway Traffic Safety Administration (NHTSA) regulations. Trailer is equipped with electric or surge-hydraulic brakes with tandem axle configuration.

OPTIONAL OUTPUT CONNECTIONS

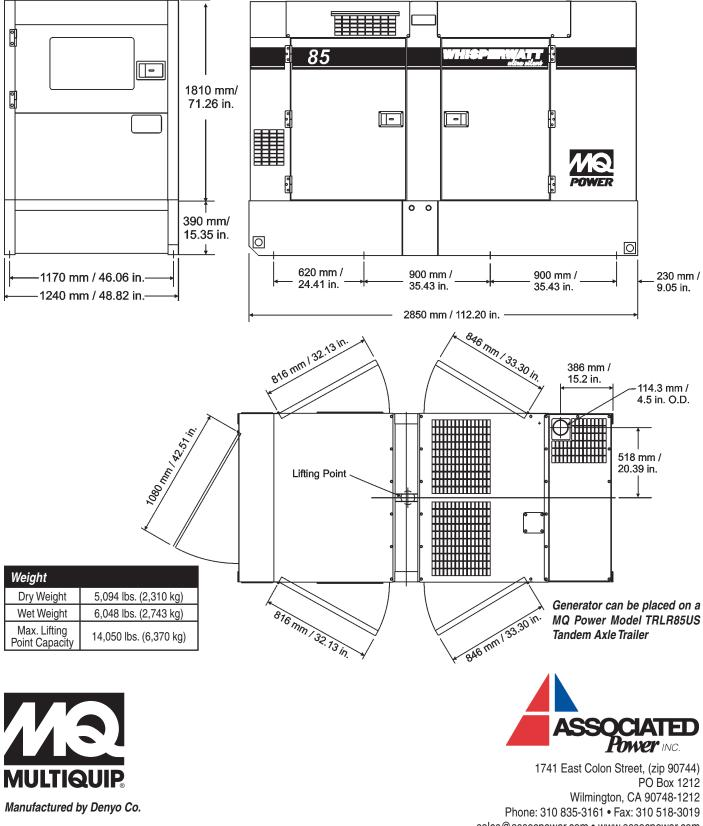
- Cam-Lock Connectors provides quick disconnect alternative to bolt-on connectors.
- Pin and Sleeve Connectors provides industry standard connectors for all voltage requirements.
- Output Cable available in any custom length and size configuration.



DCA85USJ2

MQ POWER WhisperWatt™ Series Generator

DIMENSIONS



© COPYRIGHT 2015 MULTIQUIP INC. DCA85USJ2 Rev. #11 (01/14/15)

sales@assocpower.com • www.assocpower.com