GASEOUS Generator Set

Model: HGM 120 T6U

Specification & Application Data

GM Vortec UL 2200 Series



60Hz Standby Power Ratings kW & kVA

			LF	PG	N	G	LF	PG	N	G
Voltage Ph		PF	Standby Power Rating		Prime Power Rating					
			kW	kVA	kW	kVA	kW	kVA	kW	kVA
120/240	1	1.0	N.A	N.A.	N.A.	N.A.	N.A.	N.A.	N.A.	N.A.
120/208	3	0.8	110	138	120	150	99	124	108	135
120/240 Delta	3	0.8	110	138	120	150	99	124	108	135
277/480	3	0.8	110	138	120	150	99	124	108	135
347/600**	3	0.8	110	138	120	150	99	124	108	135

Rating Definitions: (N/A = Not available for model designated)

Standby - All Industrial Sets are Standby Rated, applicable for a varying emergency load for the duration of a utility power outage with no overload capability. Alternator winding temperature rise is 120°C. (105°C prime power) Prime - Prime rating is applicable for supplying power to a varying load in lieu of utility for an unlimited amount of running time. (Max. load factor = 80%) A 10% overload capacity is available for 1 out of every 12 hours.

Photo depicts a typical model but may include optional accessories.

Overview of the HIPOWER® GM Vortec UL series of Gaseous Fueled Generator Sets:

HIPOWER[®] Industrial generators are factory-built in facilities that utilize the latest technology in sheet metal fabrication, mechanical and electrical component assembly, production and testing.

Each model is the result of computer aided design and modeling backed up by exhaustive prototype-testing. Our development technology results in a unique range of inovative designs for highly reliable generator sets backed-up by a limited warranty covering all components.

Standard Configuration of Industrial Sets:

- GM Vortec Gaseous-fueled Engine: Long-life, heavy-duty, 4-cycle, EPA certified, spark-ignited, gaseous engine from a world renowned manufacturer for maximum reliability and durability. Set capable of full load acceptance in one step. All sets are prototype built and torsionally tested.
- Cooling: Radiator with belt driven pusher fan.
- Filtration: Heavy duty replaceable element air-cleaner
- Alternator: Single bearing, 4-pole, rotating field, self-excited, self-ventilated, 60Hz brushless, Class H insulation. AVR for close voltage regulation. Winding temperature rise of 120°C at standby rating.

- Certification: Generator set is UL2200 and meets ISO 8528-5.
- Arrangement: Open skid with engine and alternator units closed coupled together and with resilent anti-vibration isolators mounted between the assembly and a heavy-duty steel base. The sturdy base frame has openings allowing for winching, slinging and forklift pockets for ease of handling
- Auto Start Control Panel: Digital auto-start microprocessor based control panel with remote start capability.
- Starting System: 12 volt starter motor, battery cables, battery and belt driven charging alternator.

Standard Features of Industrial Sets:

- HIPOWER[®] is a single source for all the generator system
- Generators are produced in a facility dedicated to generator set manufacture
- The generator set can accept rated load in one step
- 2 years or 1000 hours limited warranty given as standard.
 Extended warranties offered as options to the standard
- Base set meets NFPA 110, when accessorized with the required equipment and installed per NFPA standards
- Test certificates available for the fully factory tested industrial generator sets

- HIPOWER[®] generator sets are designed to fit a full range of options for complying with many diverse applications
- Full range of safety features to ensure full protection of the generator system. (See back-page for details).



^{**600} Volt configuration not available as UL2200 certified generator set.

**Prime power ratings are provided for reference only.



Application & Specification Data

LPG/NG Generator Set Model: HGM 120 T6U GM Vortec Series

Gaseous Generator Set Specification:

Governor regulation class	ISO 8528 Part 1 Class G3
Voltage regulation, no load to full load	± 0.5%
Frequency regulation no load to full load	± 0.5%
Main Line Circuit breaker – amps capacity	600A (208V); 250A (480V); 175A (600V)
Peak Motor Starting Capacity - 1 phase 240 V 30% voltage drop	N.A.
Peak Motor Starting Capacity - 3 phase 480 V 30% voltage drop	172 skVA

ENGINE

LNGINL	
Manufacturer	General Motors
Model	Vortec 5.7LT CAC-GB
EPA certified	Yes
Crankshaft speed	2,915 rpm (1.547:1 reduction gearbox to 1,800 rpm)
Туре	LPG/ NG fueled, 4-stroke
Ignition	Spark Plug
Aspiration	Turbocharged
Number of Cylinders	8
Cylinder arrangement	vee
Displacement CID (liters)	350 (5.7)
Bore and Stroke ins (mm)	4.0 X 3.48 (10.1 x 8.8)
Nominal power	LPG 178 NG 190 hp
Cooling	Liquid
Governor	Electronic
Starting motor & alternator	12 volt
Compression ratio	9.4:1
Air cleaner type	Dry, replacable cartridge
Exhaust gas flow at full output cu. ft./min (cu. m/min.)	1063 (30.1)
Exhaust temperature at full load - dry exhaust °F (°C)	1300 (704)
Maximum permitted back pressure - in. H ₂ O (kPa)	3.0 (10.2)

Cooling System:

Radiator- cooled cooling air flow - cu. ft./min. (cu. m/min.)	12000 (340)
Alternator - Btu/min. (kW)	1280 (35.8)
Combustion air - cu. ft./min. (cu. m/min.)	312 (8.8)
Total cooling air flow (engine + alternator + combustion)	13592 (384.6)
Radiator system capacity, including engine - gallons (L)	5.2 (19.7)

Lubrication system:

Oil pan capacity - quarts (L)	8.5 (8.0)
Oil pan capacity with filter - quarts (L)	9.0 (8.5)
Oil filter - quantity and type	1, Replaceable Spin-On
Recommended lubricating oil grade - above 0 ° F (below 0 ° F)	SAE 10W-30 (SAE 5W-30)
Oil consumption at full load	-
Oil pressure – psi (kPA)	46.0 (320.0)

Engine Electrical System:

Starting motor voltage	12 volt
Battery - number & type	1, size BC I# 27F
Maximum battery charge alternator output - amps	70
Cold Cranking Amps - minimum	700

Fuel System:

Fuel type	LPG or Natural Gas, vapor withdrawal
Fuel supply line - inlet	1.5-inch NPTF
Natural gas and LPG fuel supply pressure - in. H ₂ O (kPa)	7 to 15 ins. (1.74-2.74)

Fuel Consumption:	Standby Power Rating	Prime Power Rating
LPG - cu. ft./hour (cu. m/hour) at 100% standby rating	688 (18.8)	620 (16.9)
Natural Gas - cu. ft./hour (cu. m/hour) at 100% standby rating	1950 (47.0)	1755 (42.3)
LPG - cu. ft./hour (cu. m/hour) at 75% standby rating	576 (16.5)	518 (14.9)
Natural Gas - cu. ft./hour (cu. m/hour) at 75% standby rating	1500 (42.0)	1350 (37.8)
LPG - cu. ft./hour (cu. m/hour) at 50% standby rating	423 (12.0)	381 (10.8)
Natural Gas - cu. ft./hour (cu. m/hour) at 50% standby rating	1110 (31.0)	999 (27.9)

Alternator Specification:

Alternator Opecinication.					
Alternator make		Marathon Electric			
Alternator model, winding & AVR model	120/208 volts; 277/480 volts	363PSL1607 - SE350			
	600 volts	363PSL1658 - SE350			
Alternator type		4-pole, rotating field			
Exciter type		Brushless, shunt excited			
No. leads		12-lead re-connectable			
Power factor		0.8			
Insulation - meets standards		NEMA MG1			
Insulation class		н			
Bearing - quantity and type		Single, sealed			
Coupling		Flexible disc			
Amortisseur windings		Full			
Voltage regulation % - no load to full load		0.5			
One-step load acceptance		100% of rating			
Unbalanced load capability		100% of standby rating			
Frequency regulation % - steady state		0.25			
TIF		<50			
Line harmonics		3.5% maximum			

Standard Features: (see back-page for control panel details)

- construction of the cons				
Radiator with pusher fan	Stainless steel hardware and hinges			
Dry air cleaner	All rotating components (i.e. fan) protected with metal guards			
Heavy-duty engine start batteries in rack with cables	All hot components (i.e. exhaust) protected with metal guards			
Level 2 sound attenuated enclosure with single point lifting eye	• Ground connection prepared for ground spike (not supplied)			
Control Panel DSE7310 (See over for details)	Main line wired ABB UL listed circuit breaker for overload protection			
Two dry contacts for auto-start	Operation and installation literature			
Steel base for mounting on firm surface such as concrete	Limited Warranty			

• Critical grade silencer

Available Options:

☐ Natural Gas or Propane	☐ Hospital grade silencer in lieu of critical.		
☐ Battery Charger	☐ Control panel heater		
☐ Engine block heater	☐ Battery blanket		
☐ PMG alternator for single & 3-phase models	☐ Wintarization package		
☐ Remote annunicator			
Auto Transfer Switch (ATS) Options:	☐ Open transition ATS ☐ Closed transition ATS		
	☐ Delayed transition ATS ☐ Service entrance ATS		

HIPOWER Control Panel: Hipower use the Deep Sea Electronics auto-start control panel DSE 7310 with remote start capability. It monitors a large number of engine parameters and display warnings, shutdowns and engine status information, with back-lit LED screen and illuminated LED's. The module can easily be configured using the DSE Configuration Suite PC software. Selected front panel editing is also available. Includes 6 digital inputs, 3 analog inputs, 6 outputs, configurable timers and alarms, event log (10), remote start input, battery voltage monitoring, engine pre-heat (if required), tamper-proof hour recorder. Indicators for low oil pressure, high engine temperature, engine over and under speed, failure to start, and battery charge failure.



CONTROLLER:

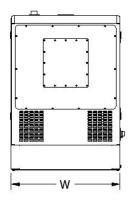
The DSE 7310 digital microprocessor control module continuously monitors the status of the engine and generator and allows programming in the field. It includes Stop-Manual-Auto modes with LED indicators and test buttons for stop/reset, manual,auto and start modes. Two dry contacts are included for additional auto start function. A tamper-proof hour meter is also supplied.

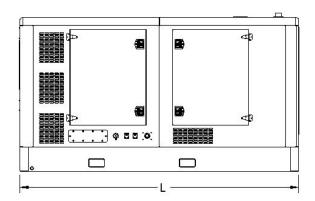


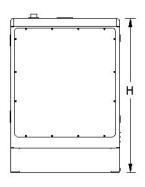
Pictures of Control Module LH and Control Panel RH may include optional equipment and/or accessories

Model HGM 120 T6U Weather Protected canopy option

key dimensions and sound levels







Generator Data (L, W & H dimensions in inches)							
Configuration L =Length W = Width H = Height Net Weight lbs dBA							
Open 138.0" 54.0" 65.0" 5701 TBA					TBA		
Enclosed	138.0"	54.0"	76.0"	6650	76		

^{*} All measurements are approximate and for estimation purposes only. Sound levels measured at 23ft (7m) and does not account for ambient site conditions.

Codes and Standards Compliances used where applicable









NFPA 99 NFPA 110 ISO 8528-5 ISO 1708A.5 ISO 3046 NEMA ICS 1 DING271 SAE J1349 BS5514 IEE C62.41 TESTING

Renting. So smart, so easy.

your partner for power ™

© 2013 HIPOWER® Systems Inc. All rights reserved.

HIPOWER® is a registered trademarks of Himoinsa Power Systems, Inc.. HIMOINSA® is a registered trademark of Himoinsa SL. Other company, product, or services names may be trademarks or service mark of others. Specifications are subject to change without notice.



your partner for power